February 2021 Monthly Operations Report











Table of Contents

1.0	Volumes and Lane Usage	3
2.0	Revenues	5
3.0	Operational Incidents, Issues, and Closures	5
4.0	Mean Time Between Failure (MTBF) and Mean Time to repair (MTTR)	7
5.0	Hybrid Utilization	7
TABL		
Table	e 1 – Monthly Traffic Summaries	4
Table	e 2 – Managed Lanes Closures to Date	ε
Table	e 3 – ETCS Issues per CA Schedule 6 Appendix 6-2	ε
Table	e 4 - Status of Noncompliance Categories	7
Table	e 5 – Mean Time Between Failure & Mean Time To Repair	7
Table	e 6 – Hybrid Utilization	7
FIGU		
Figur	re 1 – Monthly Traffic Distribution	4
Figur	re 2 – Daily Traffic Counts	





INTRODUCTION

Pursuant to Schedule 6, Section 1.8.2(a) of the Concession Agreement, Plenary Roads Denver ("PRD") is required to submit a monthly report covering all essential statistics related to the Managed Lanes. The following data covers the month of February 2021. Operationally, February was a positive month. Several routine maintenance tasks were completed, there were minimal incidents to maintained elements, and traffic volumes were consistent with expectations.

1.0 VOLUMES AND LANE USAGE

Over the last several months as more commuters use the transponders for either ExpressToll™ (AVI) or HOV travel, License Plate (LPT) transactions have consistently decreased as a percentage of total traffic volume. The total monthly gantry traffic volume for February 2021 in the I-25 Central and US 36 Managed Lanes was 118,475 and 362,927, respectively.

The table below provides the monthly summary for each Managed Lanes roadway, along with a detailed breakdown of weekday volumes. For reference, the AM Peak Period is considered to be weekdays from 6:45 am – 8:45 am. The PM Peak Period is considered to be, weekdays, from 4:15pm – 5:45pm. It should be noted, that the I-25 Managed Lane traffic reflects traffic counts from a single gantry and US 36 Managed Lane counts reflect fourteen gantries, seven gantries in each direction. Therefore, US 36 data will indicate far greater traffic counts that are not comparative to those of I-25.

The following charts depict the distribution of traffic by type (Figure 1) and the daily traffic counts (Figure 2) and for the month.

	Traffic Summary (US 36)											
	AVI	LPT	HOV	Non-Rev & Hybrid	Total	Hybrid						
Total Monthly Traffic	174,954	113,900	69,180	4,893	362,927	ı						
Maximum Weekday Traffic	10,427	8,989	3,114	301	22,368	ı						
Average Weekday Traffic	7,609	4,816	2,417	200	15,042	ı						
Average Hourly AM Peak Traffic	729	383	206	18	1,336	N/A						
Average Hourly PM Peak Traffic	1,168	667	364	15	2,214	N/A						

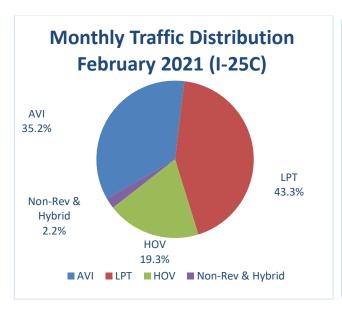




Table 1 – Monthly

	Traffic Summary (I-25C)										
	AVI	LPT	HOV	Non-Rev & Hybrid	Total	Hybrid					
Total Monthly Traffic	41,726	51,327	22,830	2,592	118,475	•					
Maximum Weekday Traffic	2,325	2,981	1,085	132	6,485	•					
Average Weekday Traffic	1,899	2,333	949	109	5,181	1					
Average Hourly AM Peak Traffic	237	334	132	8	703	N/A					
Average Hourly PM Peak Traffic	270	314	132	9	716	N/A					

Traffic Summaries



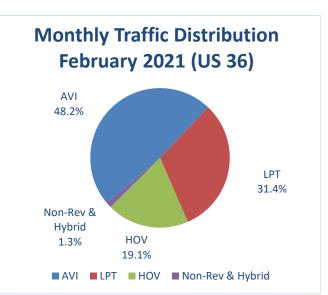
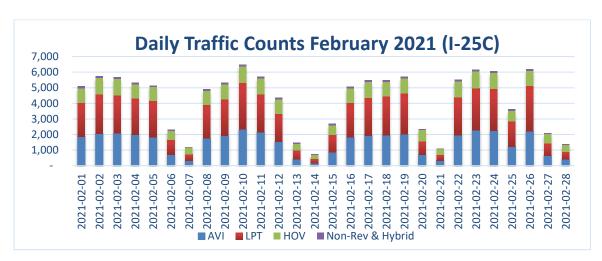


Figure 1 – Monthly Traffic Distribution







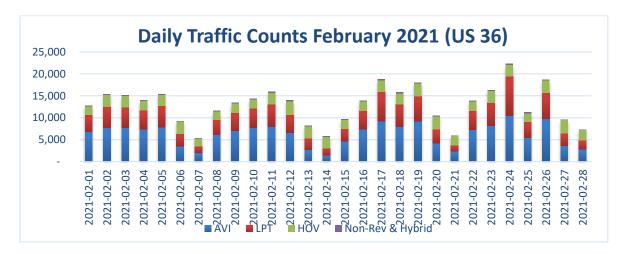


Figure 2 – Daily Traffic Counts

2.0 REVENUES

During the month of February 2021, PRD collected \$304,654 and \$207,975 from users of the I-25 Central and US36 Managed Lanes, respectively. For purposes of this report, revenues are recognized at the time of collection, which is typically sometime after they have been incurred for those customers who are billed based on their license plate. For example, if a single-occupant vehicle uses the lanes in October but pays in January, the associated revenue is attributed to January.

3.0 OPERATIONAL INCIDENTS, ISSUES, AND CLOSURES

The project had numerous routine debris removals, lighting incidents, guardrail incidents, sign incidents, and graffiti control during the month. The routine lighting, guardrail, roadway markings and sign incidents are all planned for repair within the allowable response period and several previously identified lighting incidents were repaired. All incidents were responded to and rectified within the allowable timeframes.

Date	Start	Stop	Duration
July 27, 2020	10:45	11:27	0:42
September 30, 2020	16:24	17:10	0:46
October 2, 2020	17:10	18:42	1:32
October 13, 2020	05:38	06:23	0:45
October 28, 2020	08:38	10:06	1:58
October 30, 2020	08:32	09:57	1:25
November 15, 2020	20:20	01:40	5:20
November 17, 2020	15:07	15:42	0:35





November 19, 2020	18:42	19:40	0:58
November 20, 2020	17:22	18:54	1:32
November 24, 2020	08:44	09:40	0:56
December 11, 2020	14:15	14:44	0:29
December 16, 2020	17:13	17:33	0:20
December 16, 2020	17:47	18:21	0:34
December 18, 2020	18:03	18:34	0:30
January 8, 2021	12:21	13:09	0:48
January 21, 2021	07:45	09:19	1:34
January 26, 2021	15:28	16:17	0:49
February 16, 2021	07:34	08:16	0:44
February 24,2021	16:27	17:00	0:33
Total			21 hours 40 minutes
Remaining Closure Hours Available (Ref: CA 29.7)			0 hours 0 minutes

Table 2 – Managed Lanes Closures to Date

The table below provides a listing of ETCS items recorded this month, consistent with Appendix 6-2 of Schedule 6.

Element ID	Cat	Element	Performance Item	PRD Notified	Contractual Cure Period	Cure Achieved
None						

Table 3 – ETCS Issues per CA Schedule 6 Appendix 6-2

The table below provides a status of all Noncompliance categories in accordance with paragraph 1.2 of Schedule 10.

Non- compliance Location	Nature	Cause	Cure Date	Uncured Non- compliance Point	Unexpired Non- compliance Point	365 Day Expiration Date	1095 Day Expiration Date
None							

Table 4 – Status of Noncompliance Categories





4.0 MEAN TIME BETWEEN FAILURE (MTBF) AND MEAN TIME TO REPAIR (MTTR)

Mean Time Between Failure (MTBF) and Mean Time To Repair (MTTR) data is provided in the table below. Only Maintained Elements that were repaired during the reporting period and had a failure type breakdown are listed in the table. We consider a breakdown to be a failure when the element cannot be used for its intended purpose until repaired.

Maintained Element	Mean Time Between Failure (MTBF) (Hours)	Mean Time To Repair (MTTR) (Hours)
None	N/A	N/A

Table 5 – Mean Time Between Failure & Mean Time To Repair

5.0 HYBRID UTILIZATION

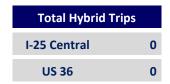


Table 6 – Hybrid Utilization

Fuel-efficient "Hybrid" vehicles are permitted to access the Express Lanes free of charge, regardless of occupant numbers, provided that they have obtained a permit from CDOT, obtained a Hybrid transponder from E-470, and display an E-470 Hybrid decal on the vehicle's windshield.





OPERATIONS AND MAINTENANCE MONTHLY REPORT FEBRUARY 2021

US 36 and I-25 Express Lanes Project



Plenary Roads Denver, LLC 1700 Lincoln Street, Suite 3000 Denver, CO 80203

Attention: Mr. Christian Guevara, PE



Prepared By:

Ferrovial Services 10525 West 120th Avenue Broomfield, CO 80021 United States of America

Justin Doles, PE Project Manager





OPERATIONS AND MAINTENANCE — MONTHLY REPORT FEBRUARY 2021 US 36 and I-25 Express Lanes Project

Revision	Date	Approved
Rev. 0	03/08/2021	ant De

This report titled *Operations and Maintenance Monthly Report, February 2021* has been prepared by Ferrovial Services for the exclusive use of Plenary Roads Denver, LLC (PRD). No other party is an intended beneficiary of this report or the information, opinions, and conclusions contained herein. Any use by any party other than PRD of any of the information, opinions, or conclusions is the sole responsibility of said party. The use of this report shall be at the sole risk of the user regardless of any fault or negligence of PRD or Ferrovial Services.

The information and analyses contained herein have been completed to a level of detail commensurate with the objectives of the assignment and in light of the information made available to Ferrovial Services at the time of preparation. This report and its supporting documentation have been reviewed and/or checked for conformance with industry-accepted norms. To the best of the information and belief of Ferrovial Services, the information presented in this report is accurate to within the limitations specified herein.

This report is Ferrovial Services pdf file: OM Monthly Report February 2021.pdf. Any reproductions or modifications of this report are uncontrolled and may not be the most recent revision.





The O&M Monthly Report contains all relevant information for the month. Ferrovial Services continues ongoing and preventive maintenance activities for the I-25 and US36 Managed Lanes Project.

Ferrovial Services Commitment to Safety

Ferrovial Services conducted weekly toolbox talk meetings during the month. The purpose of the toolbox talks is to cover important safety items that relate to the project such as near misses, "better ways" as to how safety is conducted for the Project, and discussion on safety procedures for maintenance activities. In addition to the toolbox talks, Ferrovial Services conducts a weekly progress meeting. This is a forum for feedback from staff on Operations, Incident Response, and Maintenance activities.

Toolbox Talks this month included:

- Driving Distractions
- Smith Driving
- Don't Be That Driver
- Preparedness planning

A. Summary of the Planned Maintenance Activities for the Upcoming Month

Ferrovial Services has identified the upcoming planned maintenance activities as described in Table 1.7.1.3 of The Maintenance Management Plan. These activities include preventative and routine maintenance in order to successfully operate and maintain the Project. A listing of the planned maintenance activities for the month are included below.





FIG. A-1 Planned Maintenance Activities for the Upcoming Month

X – *Indicates the day the task is planned.*

Performance Standard Identification	Work Activity-	Frequency															Mar	-21															
Number (Table 6.1)	Description	,	1 M	2 T	3 W	4 T	5 F	6 S	7 S	8 M	9 T	10 W	11 T	12 F	13 S	14 S	15 M	16 T	17 W	18 T	19 F	20 S	21 S	22 M	23 T	24 W	25 T	26 F	27 S	28 S	29 M	30 T	31 W
ML-1	MAINTENANCE PATROL	Daily	х	х	х	х	х			х	х	х	х	х			Х	х	х	х	х			х	х	х					х	х	х
ML-1	FLEXIBLE PAVEMENT OBSERVATION / REPAIR	F-52	х							х							х							х							х		
ML-1	RIGID PAVEMENT OBSERVATION / REPAIR	F-52	х							х							Х							х							х		
ML-2	DRAINAGE (INLET) OBSERVE/ CLEAN /	F-12	х																														
ML-2	DRAINAGE (PIPE/CULVERT) OBSERVE	F-12	х																														
ML-4	DELINEATORS & MARKERS OBSERVE / CLEAN /	F-12											х																				
ML-5	GUARDRAIL, SAFETY BARRIER	F-12				х																											
ML-6	SIGN OBSERVATION / REPAIR	F-52				х							х							х							х						
ML-8	STREET LIGHTING OBSERVATION / REPAIR	F-52				х							х							х							х						
ML-8	ELECTRICAL SUPPLY INSPECTION / REPAIR	F-12		х																													
ML-8	ACCESS PANEL OBSERVATION / REPAIR	F-12		х																													
ML-10	HERBICIDE & WEED CONTROL MAINTENANCE	F-52	х							х							X							Х							х		
ML-12	GRAFFITI OBSERVATION / REMOVAL	F-52				х							х							х							х						
ML-14	MECHANICAL ROAD SWEEPING	F-12															Х	х	х	х	х												
ML-14	LITTER OBSERVATION / REMOVAL	Daily	х	х	х	х	х			х	х	х	х	х			Х	х	х	х	х			x	х	х	х	х			х	х	Х
ML-15	NODE BUILDING 2 MAINTENANCE	F-1								х																							
ML-15	SAND STORAGE DOME MAINTENANCE	F-1								х																							
ML-15	LIQUID STORAGE FACILITY MAINTENANCE	F-1								х																							
	REVERSIBLE LANE OPERATIONS	Daily	х	х	х	х	х			х	х	х	х	х			х	х	х	х	х			х	х	х	х	х			х	х	х

Frequency of Activity:

Daily – Daily Activity F-4 – Quarterly Activity F-52 – Weekly Activity F-2 – Semi-Annual Activity

F-12 – Monthly Activity F-1 – Annual Activity







B. Summary of Performed and Completed Maintenance Activities

Fig. B-1 Performed and Complete Maintenance Activities for Prior Month

Performance Standard Identification	Work Activity- Description	Frequency		Feb-21																										
Number (Table	Description		1	2	3	4	5	6	7	8	9	10	11	12	13	14	15	16	17	18	19	20	21	22	23	24	25	26	27	28
6.1)			М	T	W	Т	F	S	S	M	Т	W	Т	F	S	S	М	Т	W	Т	F	S	S	М	T	W	Т	F	S	S
ML-1	MAINTENANCE PATROL	Daily	x	x	x	x	x			x	x	x	X	x			x	X	x	x	x			X	X	X				
ML-1	FLEXIBLE PAVEMENT OBSERVATION / REPAIR	F-52	х				x			x	х						х							X						
ML-1	RIGID PAVEMENT OBSERVATION / REPAIR	F-52	x							х							x							X						
ML-2	DRAINAGE (INLET) OBSERVE/ CLEAN /	F-12	x																											
ML-2	DRAINAGE (PIPE/CULVERT) OBSERVE	F-12	x																											
ML-4	DELINEATORS & MARKERS OBSERVE / CLEAN /	F-12											X																	
ML-5	GUARDRAIL, SAFETY BARRIER	F-12				X																								
ML-6	SIGN OBSERVATION / REPAIR	F-52				X	x						X							X	X							X		
ML-8	STREET LIGHTING OBSERVATION / REPAIR	F-52				x							X							X							X			
ML-8	ELECTRICAL SUPPLY INSPECTION / REPAIR	F-12		x																										
ML-8	ACCESS PANEL OBSERVATION / REPAIR	F-12		x																										
ML-10	HERBICIDE & WEED CONTROL MAINTENANCE	F-52	X							X							x							X						
ML-12	GRAFFITI OBSERVATION / REMOVAL	F-52				X							X							X							X			
ML-14	MECHANICAL ROAD SWEEPING	F-12																X						X	X					
ML-14	LITTER OBSERVATION / REMOVAL	Daily	X	x	X	X	X			X	X	X	X	X			х	X	X	X	X			X	X	X	X	X		
ML-15	NODE BUILDING 2 MAINTENANCE	F-1								X																				
ML-15	SAND STORAGE DOME MAINTENANCE	F-1								X																				
ML-15	LIQUID STORAGE FACILITY MAINTENANCE	F-1								X																				
	REVERSIBLE LANE OPERATIONS	Daily	X	X	X	X	X			X	X	X	X	X			X	X	X	X	X			X	X	X	X	X		

X Indicates the day of the month that the task was completed.







Fig. B-2 Work Accomplished This Month

TASK,COURTESY,ASSISTANCE,329.00,CDOT,HR	480
TASK,DELINEATOR,MAINT,304.00,CDOT,EA	75
TASK,FENCE,GATE,MAINT,216.00,CDOT,LF	75
TASK,FLEX,PAVEMT,PATCH,152.00,CDOT,YD2	20
TASK,GRAFFITI,REMOVE,218.98,CDOT,FT2	539
TASK,LITTER,TRASH,CLEAN,218.00,CDOT,YD3	29.5
TASK,METAL,GRDRAIL,MAINT,306.00,CDOT,FT	610
TASK,MINOR,DRAINSTR,MAINT,202.00,CDOT,EA	1
TASK,ROADWAY,DEBRIS,HAZD,218.99,CDOT,YD3	158
TASK,SHOULDERING,UNPAVED,162.00,CDOT,MI	0.450
TASK,SIGN,SSGLPOST,MAINT,302.00,CDOT,EA	30
TASK,SNOW,REM,DEICE,402.00,CDOT,MI	540.0
TASK,SWEEPING,MACHINE,220.00,CDOT,MI	110.8
TASK,TRAFFIC,GATE,MAINT,314.99,CDOT,EA	7
TASK,TRAFFIC,TOLL,OPERAT,314.97,CDOT,HR	322
TASK,TRAINING,MEETING,103.00,CDOT,HR	5.0
TASK,TREE,PLANT,REM,TRIM,260.00,CDOT,EA	1

C. Summary of Planned Maintenance that was Not Completed for the Month

Ferrovial Services completed all scheduled maintenance activities for the month. Frequencies and/or actual date of the month of some activities may have been adjusted based on actual conditions.

D. Summary of the Maintenance Activities and Results Performed for the Month Beyond Planned Maintenance

A summary of unplanned maintenance activities provided below:

Snow and Ice Control:

Precipitation Event Start		Equipment Deployed		Precipitation Event End		Service Level "A" Achieved in ML		Service Level "A" Achieved in GP	
2/11/2021	23:25	2/11/2021	17:00	2/14/2021	19:10	2/14/2021	9:20	2/14/2021	9:20
2/17/2021	19:00	2/17/2021	16:15	2/18/2021	17:40	2/18/2021	6:37	2/18/2021	6:37
2/20/2021	18:50	2/20/2021	17:00	2/21/2021	1:55	2/20/2021	20:45	2/20/2021	20:45
2/24/2021	18:25	2/24/2021	18:00	2/25/2021	16:45	2/25/2021	6:40	2/25/2021	7:40

Courtesy Patrol: None

Hazardous Materials Incidents: None







E. Operating Contractor's Incident Response Logs Related to Maintenance Activities

This section provides a summary of Ferrovial Services performance related to the Performance and Measurement Criteria listed in Appendix 6-1.1 of the Operating Contract.

The table below provides a listing of items recorded this month:

Element	Description	Location	Notified	Response to Defects			
Category				Cateo	Category 2		
				Hazard Mitigation	Category 1 Hazard Mitigation Permanent Remedy		
GP5.1	GUARDRAIL (Impact Damage)	MP 46.5 WB	12/8/2020 05:30:00	N/A	N/A	Reqd: 6 Months Respd: 2/16/2021 13:00 Actual: 2.34 Months	
ML5.1	GUARDRAIL (Split Post)	MP 57.0 WB	1/4/2021 11:36:00	N/A	N/A	Reqd: 6 Months Respd: Actual: In Progress	
GP5.2	ATTENUATOR (Impact Damage)	MP 57.3 EB	1/8/2021 09:00:00	N/A	N/A	Reqd: 6 Months Respd: 2/1/2021 01:00 Actual: 0.78 Months	
GP5.1	GUARDRAIL (Impact Damage)	MP 57.2 EB RAMP	1/11/2021 08:47:00	N/A	N/A	Reqd: 6 Months Respd: 2/16/2021 18:30 Actual: 1.20 Months	
GP6.1	SIGN (Sign Down)	MP 50.4 EB	1/25/2021 09:00:00	N/A	N/A	Reqd: 6 Months Respd: 1/25/2021 09:00 Actual: 0.01 Months	
GP12.1	GRAFFITI	MP 39.2 EB	2/1/2021 15:41:00	N/A	Reqd: 10 Days Respd: 2/1/2021 17:37 Actual: 0.08 Days	N/A	
GP12.1	GRAFFITI	MP 39.1 WB	2/1/2021 08:30:00	N/A	Reqd: 10 Days Respd: 2/1/2021 09:00 Actual: 0.02 Days	N/A	
GP6.1	SIGN (Sign Turned)	MP 55.1 WB	2/1/2021 15:41:00	N/A	N/A	Reqd: 6 Months Respd: 2/2/2021 01:24 Actual: 0.01 Months	
GP9.1	FENCE (Fence Down)	MP 44.2 WB	2/2/2021 09:00:00	N/A	N/A	Reqd: 6 Months Respd: 2/2/2021 09:30 Actual: 0.01 Months	
GP9.1	FENCE (Fence Down)	MP 44.2 EB	2/2/2021 10:00:00	N/A	N/A	Reqd: 6 Months Respd: 2/11/2021 10:00 Actual: 0.30 Months	
GP10.2	LITTER	MP 54.8 EB	2/2/2021 10:00:00	N/A	N/A	Reqd: 28 Days Respd: 2/2/2021 10:30 Actual: 0.02 Days	
GP1.6	PAVEMENT (Sealed Pavement Crack)	MP 37.5 WB	2/4/2021 16:32:00	N/A	N/A	Reqd: 6 Months Respd: Actual: In Progress	
GP12.1	GRAFFITI	MP 37.5 WB	2/4/2021 16:32:00	N/A	Reqd: 10 Days Respd: 2/5/2021 02:25 Actual: 0.41 Days	N/A	
GP1.1	DEBRIS (Removed Tree Branch from Lanes)	MP 40.2 EB	2/6/2021 09:50:00	Reqd: 1 Hours Respd: 2/6/2021 10:40 Actual: 0.83 Hours	N/A	N/A	
GP1.1	DEBRIS (Removed Car Bumper from Lanes)	MP 52.8 WB	2/6/2021 13:20:00	Reqd: 1 Hours Respd: 2/6/2021 14:10 Actual: 0.83 Hours	N/A	N/A	
GP1.1	DEBRIS (Removed Wood from Lanes)	MP 46.4 WB	2/7/2021 10:05:00	Reqd: 1 Hours Respd: 2/7/2021 11:04 Actual: 0.98 Hours	N/A	N/A	
GP6.1	SIGN (Sign Down)	MP 49.1 WB	2/8/2021 17:00:00	N/A	N/A	Reqd: 6 Months Respd: Actual: In Progress	
ML6.1	SIGN (Leaning Sign)	MP 56.1 WB	2/8/2021 15:21:00	N/A	N/A	Reqd: 6 Months Respd: 2/8/2021 20:45 Actual: 0.01 Months	
ML6.2	GATES (Impact Damage)	MP 55.9 EB	2/8/2021 16:34:00	N/A	N/A	Reqd: 6 Months Respd: 2/8/2021 21:02 Actual: 0.01 Months	





Element	Description	Location	Notified	Response to Defects			
Category	Description	Location	Notified		T .		
				Categ Hazard Mitigation	Category 2 Permanent Repair		
GP6.1	SIGN (Sign Turned)	MP 42.1 EB	2/11/2021 17:20:00	N/A	Permanent Remedy N/A	Reqd: 6 Months Respd: 2/11/2021 17:20 Actual: 0.01 Months	
GP12.1	GRAFFITI	MP 57.1 EB	2/11/2021 14:37:00	N/A	Reqd: 10 Days Respd: 2/11/2021 19:30 Actual: 0.20 Days	N/A	
GP12.1	GRAFFITI	MP 57.0 WB	2/15/2021 14:00:00	N/A	Reqd: 10 Days Respd: 2/16/2021 10:00 Actual: 0.83 Days	N/A	
GP6.1	SIGN (Sign Turned)	MP 42.0 WB	2/16/2021 20:51:00	N/A	N/A	Reqd: 6 Months Respd: 2/16/2021 20:58 Actual: 0.01 Months	
GP6.1	SIGN (Signed Turned)	MP 43.25 WB	2/16/2021 20:26:00	N/A	N/A	Reqd: 6 Months Respd: 2/16/2021 21:22 Actual: 0.01 Months	
ML6.1	SIGN (Loose Sign)	MP 51.6 EB	2/16/2021 23:20:00	N/A	N/A	Reqd: 6 Months Respd: 2/16/2021 23:26 Actual: 0.01 Months	
GP6.1	SIGN (Sign Down)	MP 40.5 EB	2/16/2021 21:26:00	N/A	N/A	Reqd: 6 Months Respd: 2/16/2021 21:34 Actual: 0.01 Months	
GP6.1	SIGN (Signed Turned)	MP 43.2 EB	2/16/2021 20:30:00	N/A	N/A	Reqd: 6 Months Respd: 2/16/2021 20:30 Actual: 0.01 Months	
GP6.1	SIGN (Sign Down)	MP 48.0 EB	2/16/2021 20:34:00	N/A	N/A	Reqd: 6 Months Respd: 2/16/2021 22:32 Actual: 0.01 Months	
GP5.1	GUARDRAIL (Impact Damage)	MP 52.2 EB	2/17/2021 08:15:00	N/A	N/A	Reqd: 6 Months Respd: Actual: In Progress	
GP6.1	SIGN (Sign Down)	MP 48.0 EB	2/18/2021 17:31:00	N/A	N/A	Reqd: 6 Months Respd: 2/18/2021 17:42 Actual: 0.01 Months	
GP1.2	POTHOLES	MP 37.6 EB	2/20/2021 18:17:00	N/A	N/A	Reqd: 6 Months Respd: 2/20/2021 18:37 Actual: 0.01 Months	
GP1.1	DEBRIS (Removed Debris from Lanes)	MP 57.1 WB	2/20/2021 09:50:00	Reqd: 1 Hours Respd: 2/20/2021 10:45 Actual: 0.91 Hours	N/A	N/A	
GP1.1	DEBRIS (Removed Debris from Lanes)	MP 40.6 WB	2/20/2021 15:00:00	Reqd: 1 Hours Respd: 2/20/2021 15:54 Actual: 0.89 Hours	N/A	N/A	
GP1.2	POTHOLES	MP 37.6 EB	2/21/2021 17:30:00	N/A	N/A	Reqd: 6 Months Respd: 2/21/2021 18:00 Actual: 0.01 Months	
GP1.2	POTHOLES	MP 38.0 EB	2/22/2021 16:22:00	N/A	N/A	Reqd: 6 Months Respd: 2/23/2021 01:05 Actual: 0.01 Months	
GP10.2	LITTER	MP 0.6 SB	2/22/2021 15:30:00	N/A	N/A	Reqd: 28 Days Respd: Actual: In Progress	
GP6.1	SIGN (Missing Structure ID Sign)	MP 0.6 SB	2/22/2021 15:30:00	N/A	N/A	Reqd: 6 Months Respd: Actual: In Progress	
GP9.1	FENCE (Fence Down)	MP 52.0 WB	2/22/2021 15:30:00	N/A	N/A	Reqd: 6 Months Respd: 2/23/2021 12:00 Actual: 0.02 Months	
GP6.1	SIGN (Sign Down)	MP 51.4 WB	2/22/2021 08:00:00	N/A	N/A	Reqd: 6 Months Respd: Actual: In Progress	
GP1.1	DEBRIS (Removed Sofa from Lanes)	MP 52.2 EB	2/24/2021 10:45:00	Reqd: 1 Hours Respd: 2/24/2021 11:15 Actual: 0.50 Hours	N/A	N/A	





Response to Defects Element Description Location Notified Category Category 1 Category 2 Hazard Mitigation Permanent Remedy Permanent Repair Regd: 6 Months SIGN EXIT 2/25/2021 GP6.1 MP 52 3 FB N/A N/A Respd: 2/25/2021 12:00 (Sign Down) 06:00:00 Actual: 0.01 Months Reqd: 6 Months ATTENUATOR 2/25/2021 ML5.2 MP 57.0 WB N/A N/A Respd: --(Impact Damage) 05:37:00 Actual: In Progress Reqd: 1 Hours INCIDENT RESPONSE 2/27/2021 GP13.1 MP 48.0 WB Respd: 2/28/2021 00:03 N/A N/A 23:28:00 (Incident Response) Actual: 0.58 Hours Reqd: 6 Months 2/27/2021 GP1.2 **POTHOLES** MP 37.6 EB N/A Respd: --09:25:00 Actual: In Progress DEBRIS MATTRESS Reqd: 1 Hours 2/27/2021 GP1.1 MP 56.4 EB Respd: 2/27/2021 09:54 (Removed Two Mattresses N/A N/A 09:45:00 from Lanes) Actual: 0.14 Hours Reqd: 6 Months SIGN 3/2/2021 GP6.1 MP 43.3 EB N/A N/A Respd: --(Sign Down) 06:30:00 Actual: In Progress

All items were completed within the required response time. Items that are *In Progress* are still within the allowed response time.

F. Detailed Results of All Inspections, Assessments, and Testing Activities

During this reporting period there were no special inspections, assessments, or testing results outside normal operating condition.

G. Monthly Toll System Performance Reports

Toll system operated within proposed parameters per Ferrovial Services observations.

H. Preventative Maintenance Plan and Progress

Preventative Maintenance work is contingent on Initial Works Package implementation.

I, J. Mean Time between Failure (MTBF), Mean Time to Repair (MTTR)

No Maintained Elements experienced a failure type breakdown this month. Ferrovial Services considers a breakdown to be a failure when the element cannot be used for its intended purpose until repaired.

